

## Choosing the Right Neutron Spectrometer



## Peter Gehring NIST Center for Neutron Research



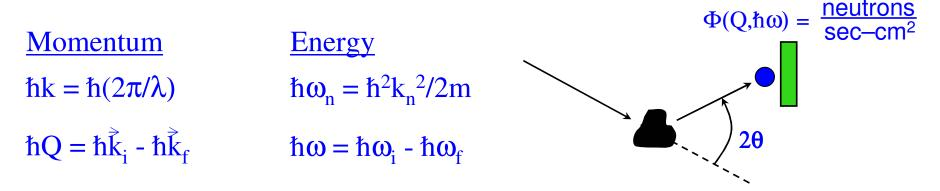




#### Main Messages of the Week



(1) Neutron scattering experiments measure the flux of neutrons scattered by a sample into a detector as a function of the change in neutron wave vector  $(\vec{Q})$  and energy  $(\hbar\omega)$ .



(2) The expressions for the scattered neutron flux  $\Phi$  involve the positions and motions of atomic nuclei or unpaired electron spins.

$$\Phi = f\{\vec{r_i}(t), \vec{r_j}(t), \vec{S_i}(t), \vec{S_j}(t)\}$$



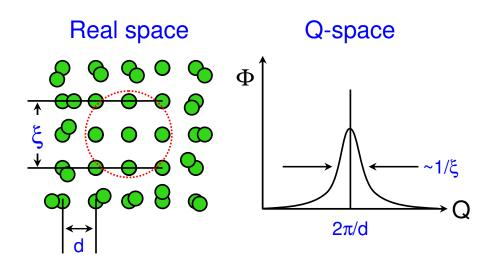
Φ provides information about <u>all</u> of these quantities!

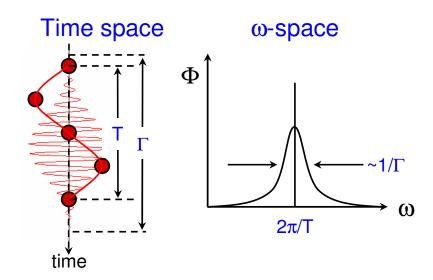
#### Main Messages of the Week



(3) The scattered neutron flux  $\Phi(\vec{Q},\hbar\omega)$  is proportional to the space  $(\vec{r})$  and time (t) Fourier transform of the <u>probability</u>  $G(\vec{r},t)$  of finding one or two atoms separated by a particular distance at a particular time.

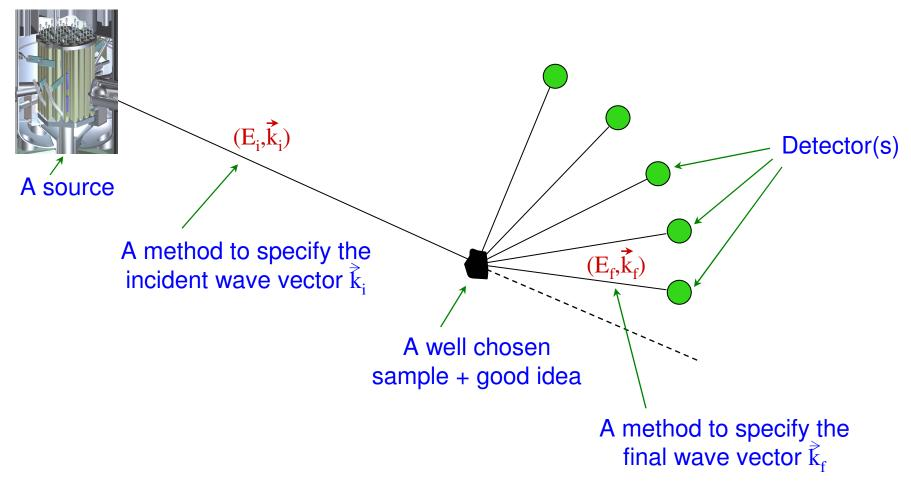
$$\Phi \propto \frac{\partial^2 \sigma}{\partial \Omega \partial \omega} \propto \iint e^{i(\vec{Q}\cdot\vec{r}-\omega t)} G(\vec{r},t) d^3 \vec{r} dt$$





# What is required to do an inelastic neutron scattering experiment?



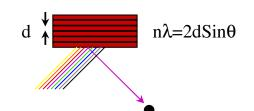


## Methods of specifying and measuring $\vec{k}_i$ and $\vec{k}_f$



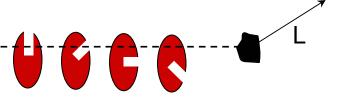
1. Bragg Diffraction

SPINS, FANS, Backscattering



2. Time-of-Flight (TOF)

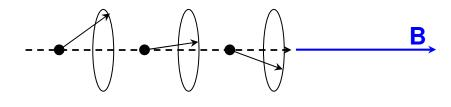
DCS, Backscattering (?)





3. Larmor Precession

Spin Echo



## Why are there so many different spectrometers?

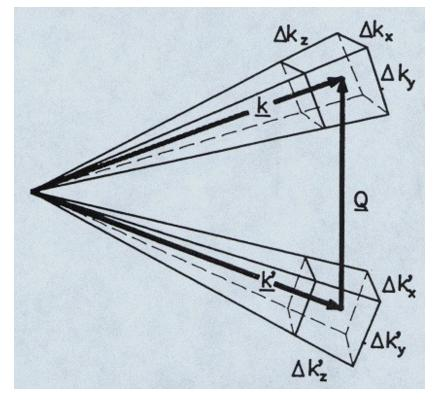


Because neutron scattering is an intensity limited technique. Thus detector coverage and resolution MUST be tailored to the science.

Uncertainties in the neutron wavelength and direction imply that  $\mathbf{Q}$  and  $\hbar\omega$  can only be defined with a certain precision.

The total signal in a scattering experiment is proportional to the resolution volume → better resolution leads to lower count rates! So choose carefully ...



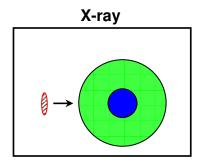


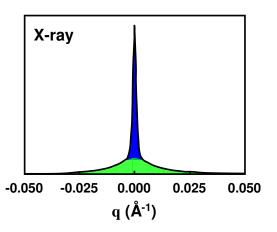
Courtesy of R. Pynn

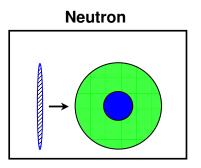
#### **Q-Resolution Matters!**

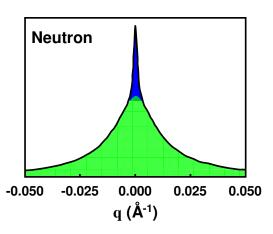


#### The "right" resolution depends on what you want to study.



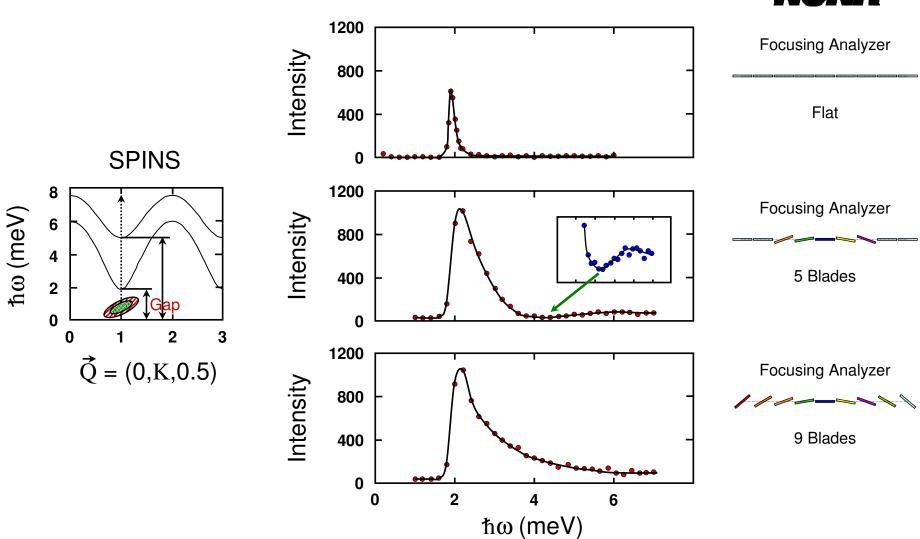






#### ħω-Resolution Matters!





#### hω-Resolution Matters!



#### Another example ...

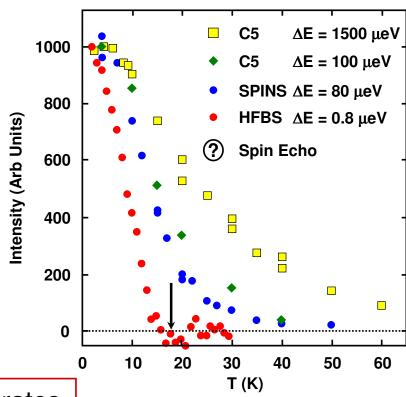
$$YBa_{2}Cu_{3}O_{6.35}$$

$$T_{c} = 18K$$

Magnetic order occurs at Q = (1/2, 1/2, 2).

But what is  $T_N$ ?

#### "Elastic" Bragg Peak Intensity



A "fatter" energy resolution integrates over low-energy fluctuations ...

## So, how do I choose the right spectrometer?



#### Two basic considerations:

- 1. What are the time scales  $(\hbar\omega)$  of interest?
- 2. What are the length scales (Q) of interest?

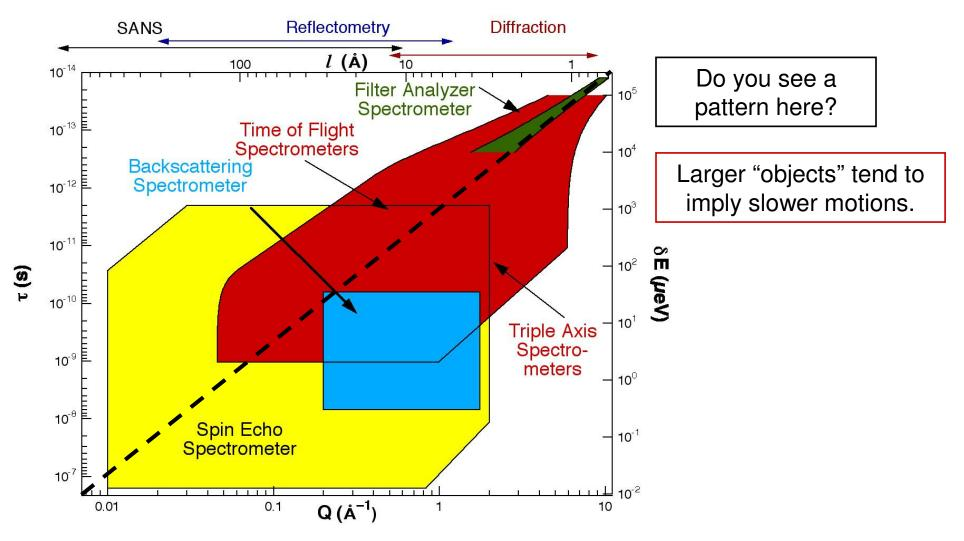
(Some spectrometers overlap → the choice may boil down to one of resolution)

#### Two additional considerations:

- 1. What energy resolution ( $\Delta\hbar\omega$ ) is required?
- 2. What momentum resolution ( $\Delta Q$ ) is required?

# Different spectrometers cover different regions of phase space





#### Rules of Thumb



1. What are the energies  $(\hbar\omega)$  / time scales  $(\Delta t \sim 1/\omega)$  of interest?

$$\hbar\omega$$
 > 10-20 meV - use FANS (or another spectrometer designed for vibrational spectroscopy)

 $\hbar\omega$  < 20-30  $\mu eV$  - use HFBS

In between - use DCS (or another cold neutron TOF spectrometer)

2. Be certain that the length scales of the relevant motions lie within the range of the spectrometer.

As a simple example, consider the HFBS instrument. ( $\mathbf{Q} \sim 2\pi/\mathbf{L}$ )

$$\mathbf{Q}_{\text{min}} = 0.25 \, \mathring{A}^{-1} \rightarrow \mathbf{L}_{\text{max}} \sim 25 \, \mathring{A}$$
  
 $\mathbf{Q}_{\text{max}} = 1.75 \, \mathring{A}^{-1} \rightarrow \mathbf{L}_{\text{min}} \sim 3.5 \, \mathring{A}$ 

REMEMBER -  $\mathbf{Q}_{\min}$  and  $\mathbf{Q}_{\max}$  are inversely proportional to the incident neutron wavelength

#### DCS versus SPINS



DCS – incoherent scattering, surveys

SPINS – limited region of  $\mathbf{Q}$ - $\mathbf{\omega}$ 

Rules of Thumb: (think carefully before violating)

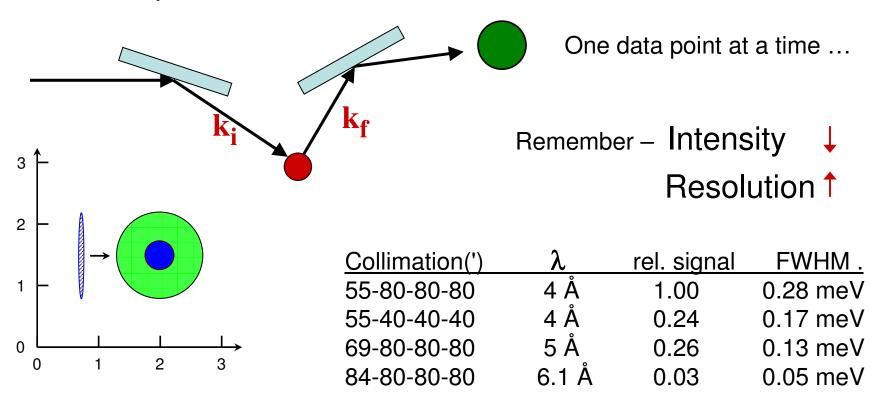
DCS – systems requiring resolution  $< 100 \mu eV$ 

SPINS – single crystals

## Things to consider when choosing SPINS



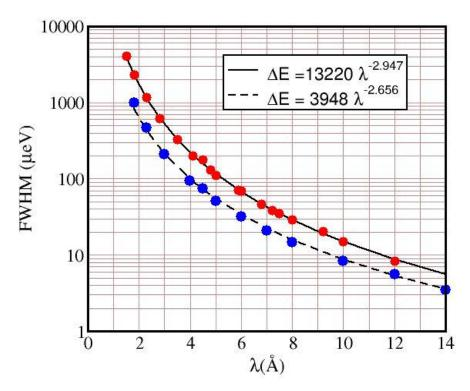
Triple axis spectrometers are typically used when either the <u>direction</u> of  $\mathbf{Q}$  is important or the interesting region of  $\mathbf{Q}$ - $\omega$  space is of <u>limited extent</u>.



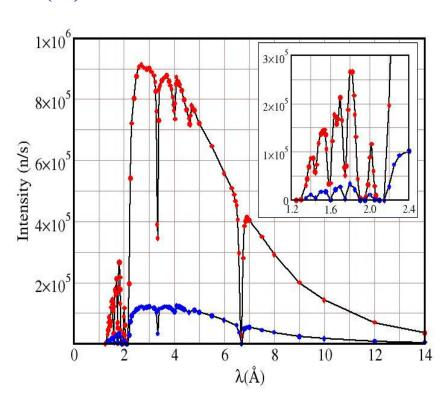
### Things to consider when choosing DCS







#### I(E)



Quantities varied

- wavelength λ
- chopper slot widths W

Remember - Intensity

Resolution 1

### Things to consider when choosing NSE



If the resolution of backscattering is "not good enough" or if you are only interested in a "limited" region of **Q** space (typically small **Q**) ...

... use NSE (low Q, long times)

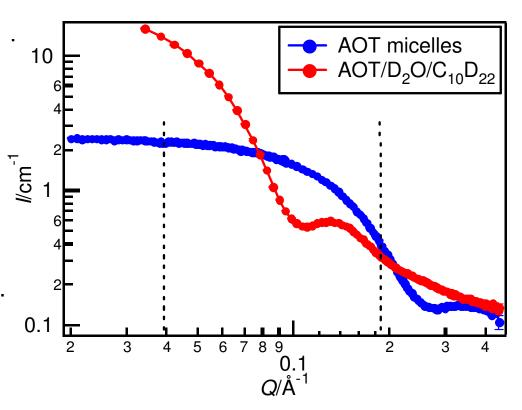
These cases typically involve coherent scattering, which tends to peak around

Q ~

Relevant length scale of sample

Remember – slower motions usually imply larger length scales.

Many atoms moving together => Coherent scattering



#### Things to consider about your sample



Is your sample polycrystalline or amorphous?

Does ONLY the magnitude (not the direction) of **Q** matter?

Is the expected Q-dependence of the scattering weak?


This often means that you want to look at a large region of  $\mathbf{Q}$ - $\hbar\omega$  space or that you can sum the data over a large region of  $\mathbf{Q}$ - $\hbar\omega$  space

If YES, consider instruments with large analyzer areas









### General sample "design"



#### The most important thing is:

## Know as much about your sample as possible (Beamtime costs ~ \$4000/day!!)

The types of things that you might want to know include:

What's the structure (in a general sense)?

Are there any phase transitions (or a glass transition)?

What isotopes are present?

Supplementary data from other measurements ...

Magnetization vs T

Muon spin relaxation

X-ray data

Specific heat vs T

Raman spectroscopy

## General sample "design"



#### Try to avoid isotopes that are strongly absorbing

6Li 10B 113Cd 157Gd

For a complete listing go to

http://www.ncnr.nist.gov/resources/n-lengths

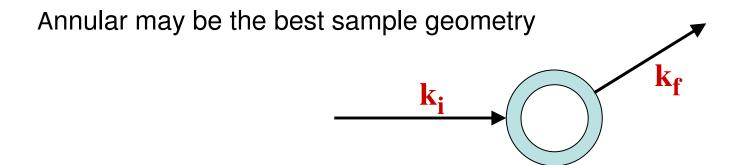
### Sample "design" for triple-axis spectrometers



Single Crystals yield the most information

Increase the intensity by increasing the amount of sample

If you have a powder, use a cylindrical container (rather than flat plate)



#### Sample "design" for DCS and HFBS



#### Increase the intensity by increasing the amount of sample

→ Fill the beam with sample

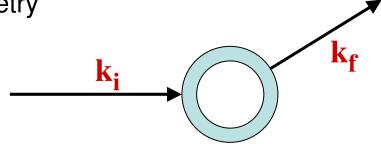
maximum beam size is usually given in the instrument description 3 cm X 10 cm for DCS (or 1.5 cm X 10cm) 3 cm X 3 cm for Backscattering

If possible, use cylindrical samples (rather than flat plate)

Remember - For incoherent, quasielastic scattering the transmission of the beam should be ~90%

$$I/I_o = \exp -(n\sigma_T D)$$

Often annular is the best sample geometry



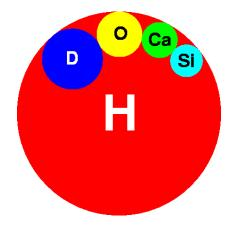
#### Sample "design" for DCS and HFBS



Does the sample contain H?

Remember: Neutrons LOVE H!!

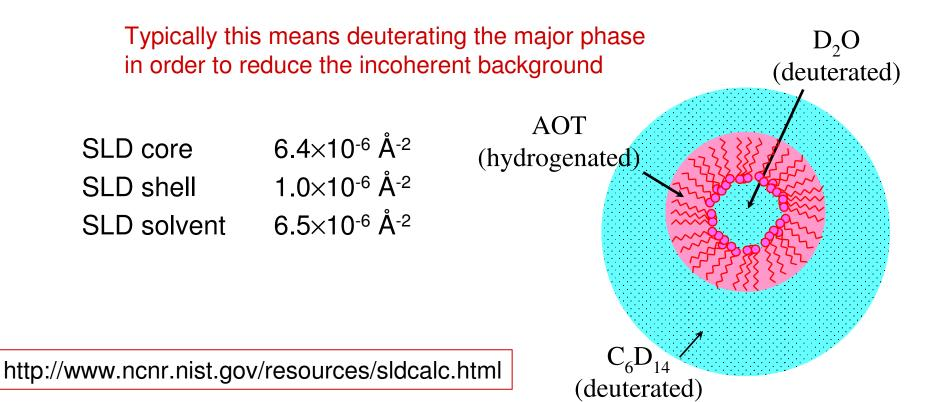
Create a sample where the "interesting" portions of the sample are hydrogenated and the "uninteresting" portions are deuterated.



### Sample "design" for NSE



Create a sample where the "interesting" portions of the sample have a different SLD than the "uninteresting" portions



### Sample "design" for NSE



#### Increase the intensity by increasing the amount of sample

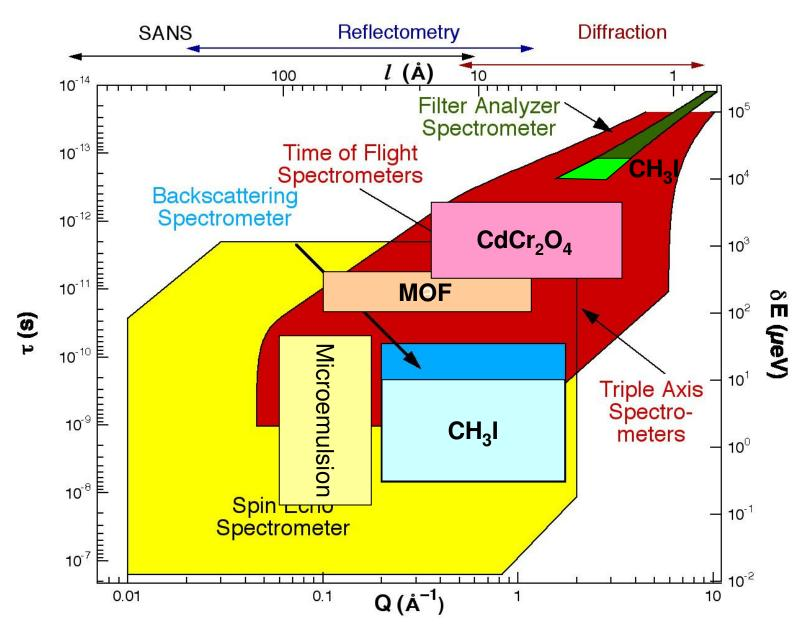
→ Fill the beam with sample

Typically use flat plate samples (at small angles)

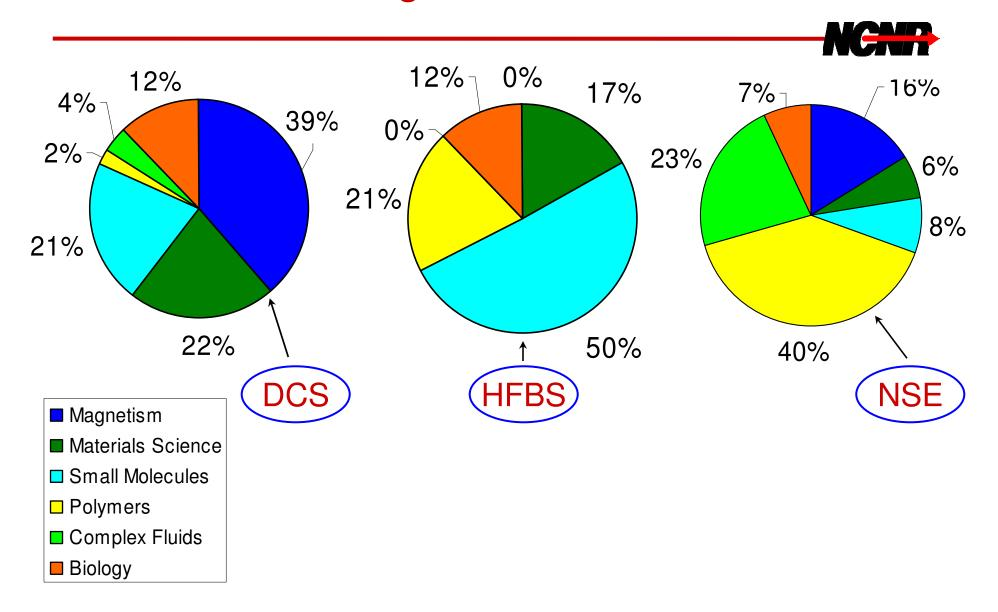


Rule of thumb - the transmission should be ~70%

## Samples from this Summer School



## Things to consider



## Applying for beam time



The use of the neutron scattering instrumentation that you've used over the past week is open to all qualified users based on peer-reviewed proposals. Calls for proposals are issued about twice per year.

The **next deadline** for **new proposals** will be in **Sept. of 2007**.

Further information on submitting proposals can be found at:

http://www.ncnr.nist.gov/programs/CHRNS/CHRNS\_prop.html

#### **Summer School Success Stories**





Ok, so you can't win them all ...

#### Acknowledgements



Organizers - Antonio Faraone and Yamali Hernandez
Our administrative staff - Julie Keyser
All of the experiment teams
Invited speakers - C.L. Broholm and M.C. Rheinstädter



Thanks for coming!